

#### INSTITUTO TECNOLÓGICO DE SONORA


Coordinación de Educación Continua Área de Idiomas

### **University English INTRO**

Handout No. 11. Classroom objects

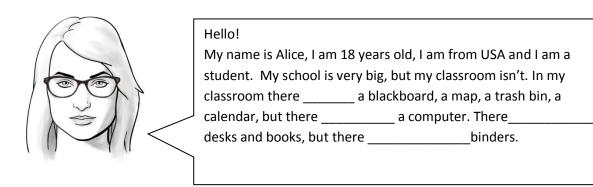
Name:	Date:	

## Part I. Look at the picture and answer the questions.



1. What is picture no. 1?
2. Is picture No. 2 a map?
3. What is picture no. 3?
4. Is picture No. 4 a bookcase?
5. Is picture No. 5 a sharpener?

#### Part II. Look at the picture on exercise I and complete with is, isn't, are and aren't.




Part	III. Draw you	r classroom	and describe	it following t	he model on	exercises II.	
-							
-							
-							
-							
-							
-							
Part	IV. SPEAK. V	Vork in pairs.	Ask and ans	swer question	ns about you	r house.	

Example:

Is there a map on the wall? Yes, there is. There is a map on the wall.

Are there <u>books on the teacher's desk</u>? No, there aren't. There are books on the student's backpacks.

# Part V. Look at the pictures and answer the questions.



1. Where is the backpack?				
. Where is the chair?				
3. How many pencils are there on the table?				
4. Is there an eraser between the ruler and the sharpener?				
5. Where is the calculator?				
6. Is there a paper under the notebook?				
7. Where are the scissors?				
8. Are there any books in the bookcase?				
9. Where is the blackboard?				
10. Where is the teacher's desk?				